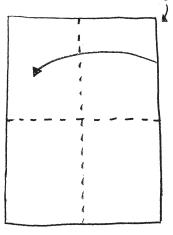
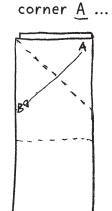


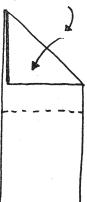
Then OPEN UP and fold in half THIS way.

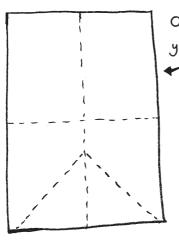


Fold down



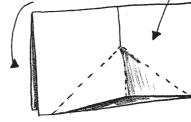
... to corner B, like this.





OPEN up your paper so you have all these FOLDS.

> FOLD in half so your triangle shape is inside the card.



This bit is fiddly! You need to make

* Paper

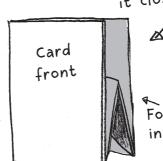
folds UP

your triangle shape fold UPWARDS

inside your card.

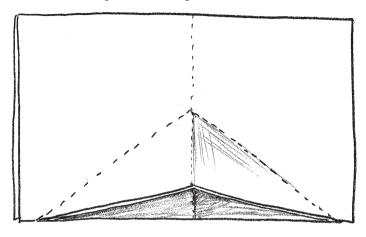
Use the paper folds to help you.

> Your card should look like this when you fold it closed.



Then decorate your card. -

Fold inside Here's the inside of the card with your triangle POP-UP.



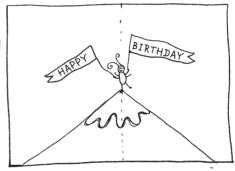


If you draw an arrow ON the triangle, it will look like it's popping UP.

Here's an ant on the front of the card!



Then inside use the TRIANGLE shape like a mountain!





Here's a thank-you card idea too.

